






## 24" FHD BROADCAST MONITOR

KVM-2451W is a 24inch multi-functional monitor that supports full video formats. It provides with waveform, vectorscope, audio meter and so on professional broadcast features. Efficient features makes it a nice choice for color grading, production, post-production and editing, as well as studio and OB truck.




LCD Panel				
Model No.	KVM-2451W			
Backlight	LED			
Size	24"			
Resolution	1920×1080			
Aspect Ratio	16:9			
Viewing Angle	178°(H) / 178°(V)			
Color Depth	16.7M			
Brightness	250cd/m²			
Contrast Ratio	1000:1			
Input				
2 x BNC	SDI 1/2 signal inputs (Auto-detected and compatible to 3G/HD/SD-SDI)			
3 x BNC	YPbPr/Video/Y/C inputs			
1 x HDMI	HDMI input			
1 x DVI-I	DVI/VGA inputs			

# **Main Body**







## **Specifications**

Output

2 x BNC 3 x BNC

- 1920x1080 resolution, 8 Bit LCD panel
- 12 Bit Video Processing, image no delay
- 3G-SDI 4:4:4 12bit signals (SMPTE 425M A/B)
- 2x2K/3G-SDI inputs and outputs(2K/3G/HD/SD-SDI auto detect)

SDI 1/2 signal outputs

YPbPr/Video/Y/C outputs

- 1x DVI-D input,1x HDMI input, 1x composite video input
- Part Zoom In
- Darkness Check
- H/V Delay, Over Scan, Markers
- Audio Level Meter, Blue/Mono Only
- Remote control: Ethernet/GPI, RS422 In/Out
- Dynamic UMD(TSL3.1/4.0), Time Code Display

- LED Tally Light and On-screen Tally display
- F-key configuration and Key Lock function
- Built-in AC in and DC in power supply
- 3D LUT Color calibration with ColourSpace & CalMAN
- Waveform, Vectorscope for SDI1 and SDI2
- Waveform, Vectorscope for HDMI/DVI
- Pixel Measurement and Audio Phase
- PBP/PIP(size/position adjustable)
- Picture Flip, Focus Assist
- False Color
- Zebra

Konvislon

**Main Features Konvision** 

#### 3D LUT Color Calibration

Compatible with ColourSpace and Calman calibration software, Konvision monitors apply K10-A probe(professional level) to achieve a precise color. Monitor's also workable with universal colorimeters including CA210, CA310, CS200, CR100, CR250, X-Rite i1 Display.





#### Darkness Check

Increasing the brightness and contrast ratio in the dark areas, Darkness Check function can show more shadow details of the input signal. Darkness Check can be used for double checking the shadow detail of the dark areas to avoid any missing infomation.






#### False Color

Check exposure of the image.Blue, cyan, green, yellow, orange and red color be displayed in turn to show the luminance or brightness values of the image from darkest to brightest, enables an achievement of proper exposure without applying external test equipment.





## Zebra

Display the overexposed areas(too bright) of the image with zebra stripes, aids the camera operator to control the luminance, in order to avoid overexposure. This feature is very effective for proper exposure.





## Pixel Measurement

Select any single pixel or block of pixels by using a movable cross-hair to obtain real time readouts of the Y&RGB values of the selected position. This function is to get real time Y&RGB measurement values of any point of the input signals and compare the values of of any two points.





Measure	Line	Sample	Υ	Υ%	Cb	Cr	R256	G256	B256
Current									
Ref_pos									

## Waveform(Alarm), Vectors

Both SDI and HDMI support Waveform, Vectorscope, Histogram and manage to be displayed on screen at the same time. When luminance reaches or exceeds the preset value, the over exposure areas will be red marked(Waveform Alarm).





#### PIP & PBP

It supports PIP and PBP for one SDI signal with the other signal (Video/Component/HDMI/DVI/VGA). The two images can swap freely between each other.





## Focus Assist

Focus assist aids the camera operator in obtaining the sharpest possible picture, it will mark with red color where the sharp edges appear on the screen.





#### Part Zoom In

Part Zoom in function allows user Zoom In any part of the picture, to watch picture details more clearly, and assist for focus.





## Picture Flip

Horizontal picture flip function allows negative image, is very useful in the studios/virtual studios, such as weather forecast, news and other programs, etc.





Audio In & Out				
SDI/HDMI Audio In	16 Channels SDI/2 Channels HDMI embedded audio			
Audio Meter Display	Vertical/Horizontal audio level meter display			
Audio Headset Output	3.5mm headset jack			
Built-in Speaker	2.5W×2			
GENERAL				
Input Voltage	DC 12V and AC 100-240V 50/60Hz			
Power Consumption	37 W			
Power-Saving Mode	Turn off unimportant key automatically if no signal input			
VESA Installation	VESA MIS-D (100×100mm)			
Accessory	Power Cord /Desktop stand			
Specifications may be changed without prior notice.				